# **Investor Presentation**

January 2024

Includes 9M 2023 results



### Index

9M 2023 Highlights	3
9M 2023 Business	6
9M 2023 Financials	9
M&A	13
Business model & Value proposition	17
Sustainability	23
Appendix	33



### **Highlights**

184 €bn AuM +5% vs. 9M22

+0.3 €bn Net New Money\*
vs. +0.8€bn in 9M22

+3.1% Mutual funds' WAP vs. -11.6% in 9M22

- ➤ Total AuM up €8.5bn yoy and €6.8bn year to date
- Net flows strongly characterised by clients' repositioning toward new solutions more geared to fixed income in line with the historical asset allocation
- > WAP positive ytd and in line with the Italian average in spite of a much lower equity content

248.8 €m Total revenues -3% vs. 9M22 178.4 €m EBITDA Adj. -8% vs. 9M22

96.4 €m Net Profit +11% vs. 9M22

- Positive margin trend with top line still affected by low performance fee contribution
- Total revenues margin ex perf. fees (17.5bps) up YoY also thanks to robust gross flows and connected trading and administrative fees
- EBITDA margin at 72% thanks to resilient top line and cost efficiency in an inflationary moment
- Resilient cashflow with FCF yield remaining at a double-digit rate

<sup>\*</sup> Excluding Class I insurance mandates



### Key messages from presentation (03.11.2023)

- With the Italian industry negative by €32.5 billion at the end of September 2023, ANIMA managed to record €0.3 million positive flows into managed products thanks to its diversified distribution network, breadth of product offer and a positive environment for its historical core solutions, based on fixed income
- Equity flows remain positive thanks to monthly automated plans, with the correct approach in terms of long-term investment horizon
- Inflows also benefit from bond strategies thanks to target-date funds with Italian Govies underlying
- Margin outlook in this context remains neutral, notably also in the case of a "high for longer" rates environment
- Strong ambition to grow in Alternative business aiming at:
  - revenues synergies coming from a more complete product offering to reach high-end clients;
  - Business diversification both in terms of product types and flows/AuM dynamics



### Options for employing cash

#### **BUYBACK**

- > 30 €mn program announced Aug. 2, completed Oct. 31
- 3.9% shares now in portfolio
- Positive effect on stock liquidity
- Flexibility regarding destination: stock cancellation or M&A

#### **DIVIDENDS**

- ➤ Generous policy (~50% of distributable income)
- Resulting dividend yield consistently above 5%

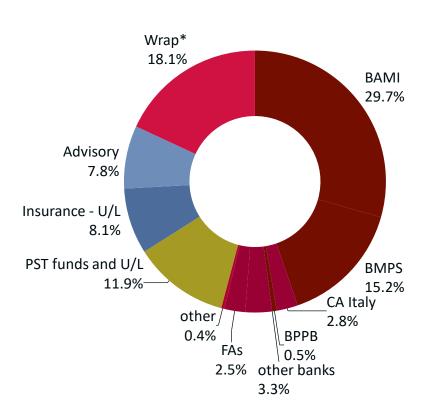
#### M&A

- Strong cash generation and contained leverage allows the Group to be ready to catch other opportunities that may arise on the market
- Estimated spending power at end 2023: ca. 500 €mln (post expected dividend), preserving 'investment grade' rating and not considering target profitability

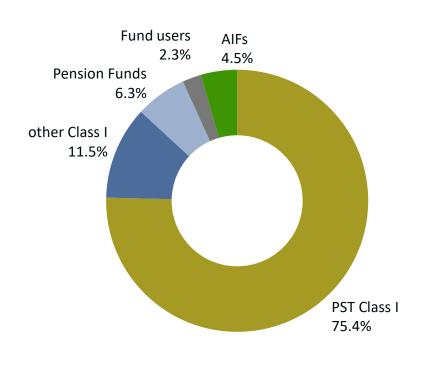


### Assets by segment as of 30.09.2023





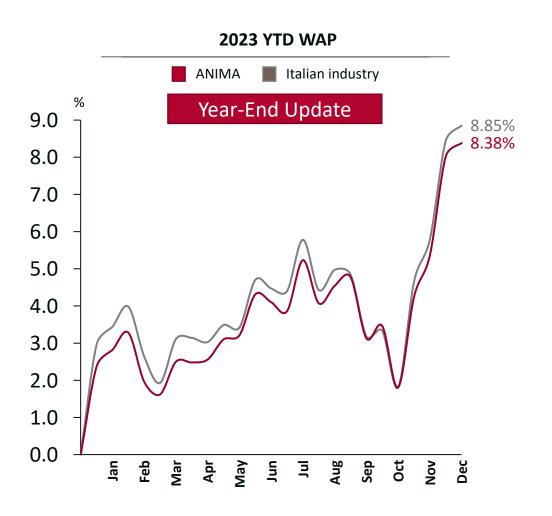
# Institutional 50% AuM = €91.6bn



<sup>\*</sup> Wrap: mutual funds underlying to other ANIMA products/mandates distributed to retail



### Mutual funds' investment performance



Italian Industry represented by FIDMGEND index (source: Bloomberg)

### Funds' breakdown by category as of 30.09.2023 18.7% Equity 32.8% 23.9% Flexible 16.8% 18.1% Balanced 12.1% 34.9% 34.4% Bond Cash . 3.8% 4.4%

Source: ASSOGESTIONI for Italian industry

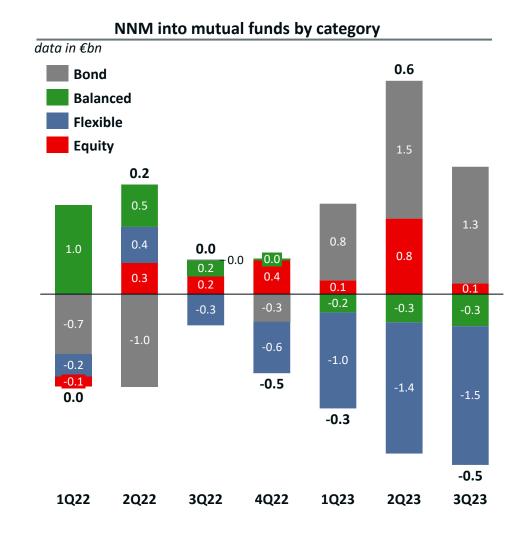
**ANIMA** 

**IT Industry** 



### Net flows breakdown by quarter

- Repositioning towards fixed income accelerate in Q2 and continue in Q3
- Negative NNM for flexible funds largely due to a decreasing wrap trend due to a lower or zero equity component within new target date funds
- Only ca. 3 €bn (out of 16.7 €bn wraps) potentially exposed to this effect if trend persists throughout 2025
- Equity flows remain positive mostly thanks to PACs (accumulation plan with monthly instalments)
- > Impact on margins remains neutral





### Consolidated P&L\*

€m	9M23 CONS	9M23 ANIM	9M22 ANIM
Net revenues	245.397	241.392	248.940
Performance fees	3.378	3.378	8.027
Total revenues	248.775	244.770	256.967
Personnel cost	(40.196)	(38.192)	(35.027)
Other expense	(30.213)	(29.565)	(28.543)
Total expense	(70.409)	(67.757)	(63.570)
EBITDA	178.366	177.012	193.397
Non recurring costs	(3.151)	(3.036)	(1.864)
LTIP expense	(6.535)	(6.535)	(7.635)
Other income/(cost)	2.502	2.722	(6.614)
D&A	(32.278)	(32.144)	(32.809)
EBIT	138.904	138.020	144.477
Net financial income	4.204	4.204	(9.857)
PBT	143.108	142.224	134.620
Income tax	(46.717)	(46.427)	(48.041)
Net income	96.390	95.797	86.579
Adjusted net income	121.749	120.880	115.204

bps/avg AuM	9M23 CONS	9M22 ANIM	2022 ANIM
Total margin	15.4	15.4	15.3
Margin excl. Class I	25.3	25.7	25.5

- > Margin trend remains stable driven by:
  - > Favorable product mix in gross flows
  - Negative NNM on flexible funds and Class I traditional life insurance
  - > Focus on actively managed products

Cost/income	9M23 CONS	9M22 ANIM	2022 ANIM
on total revenues	28.4%	24.7%	25.6%
ex performance fees	28.8%	25.5%	26.9%

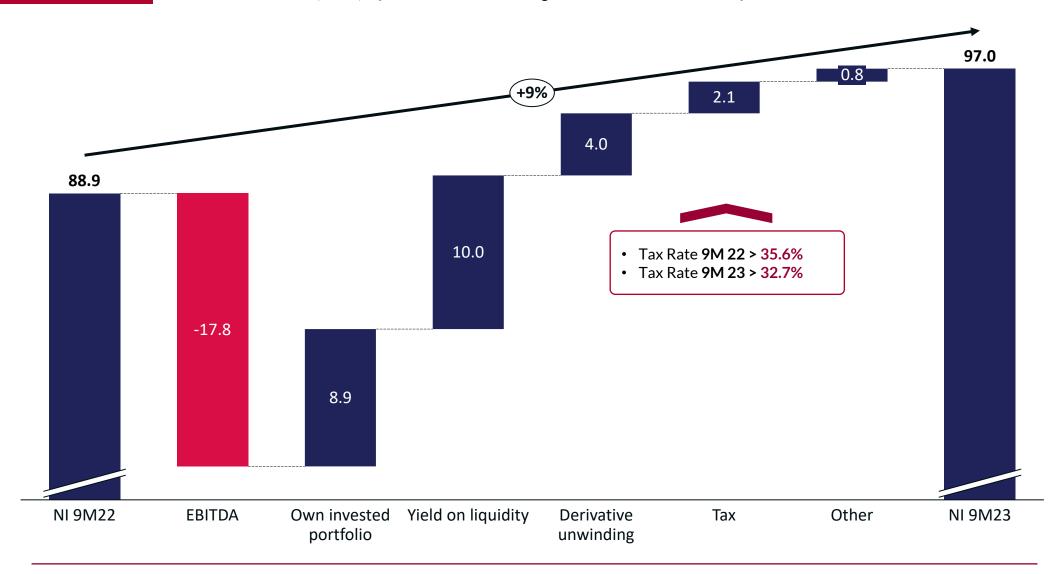
- Cost/income ratio excluding performance fees from revenues (but including within costs all variable compensation and bonuses) remains at the best European level among AMs
- Other income includes the positive mark-tomarket of the Group's liquidity held in UCITS
- Positive contribution from remuneration of Group's liquidity and unwinding of the hedging of the bank debt within net financial income

<sup>\*</sup> Castello consolidated since closing date (19.07.2023)



## 9M Net Income bridge 2022-2023

9M 2023 VS 9M 2022 (€ mln) – pro-forma data including Castello SGR for the whole year





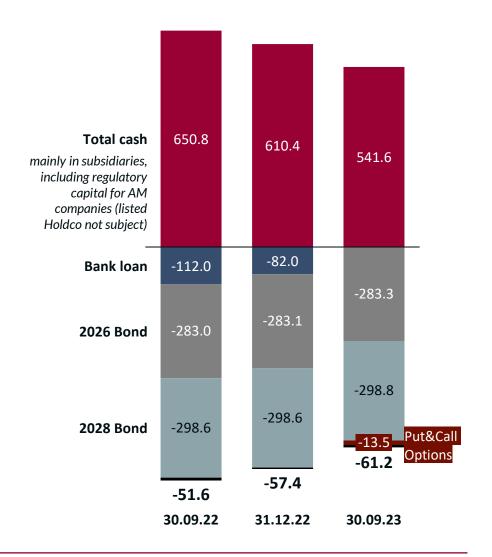
#### **Financials**

#### **Consolidated Net Financial Position**

€m	30.09.23	31.12.22	30.09.22
Bank loan	-	(82.0)	(112.0)
Bond 2019-26 1.75%	(283.3)	(283.1)	(283.1)
Bond 2021-28 1.50%	(298.8)	(298.6)	(298.6)
Accrued interest expense	(6.7)	(4.1)	(7.2)
Dividends payable	(0.0)	(0.0)	(0.7)
Other payable	(0.5)	-	0.9
Put&Call option (Castello)	(13.5)	-	-
TOTAL DEBT	(602.8)	(667.9)	(702.4)
Cash and equivalent	172.4	475.6	552.1
Securities*	369.0	123.1	94.7
Performance fees receivable	0.3	11.7	0.1
TOTAL CASH & EQUIVALENT	541.6	610.4	647.0
CONSOLIDATED NFP	(61.2)	(57.4)	(55.4)

#### ➤ NFP in 9M23 reflects:

- ▶ €71m dividends paid in May
- > €82m debt repaid in June
- ▶ €60m Castello acquisition closing in July
- ≥ €33.5m share buyback
- Robust cash generation allows for:
  - extraordinary transactions
  - more buyback and possible sharecount reduction



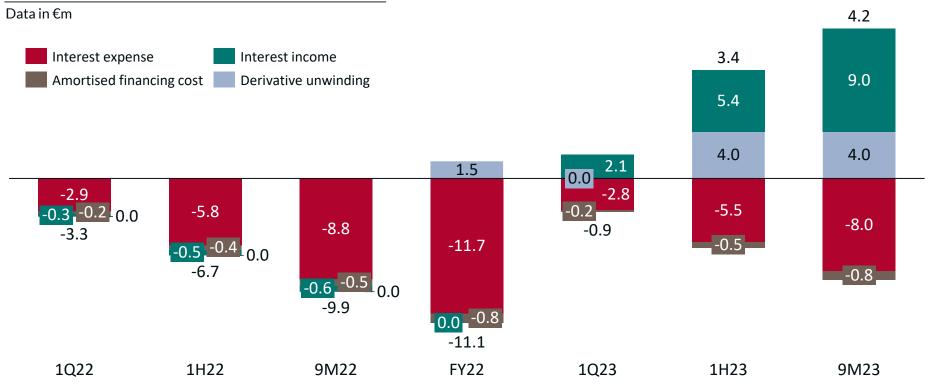


<sup>\*</sup>including time deposits

### Net financial income quarterly trend

Strong improvement in net interest income in 2023 due to active liquidity management, including partial (2H22) and full (1H23) bank debt repayment with consequent capital gain on hedging derivative

#### NET FINANCIAL INCOME (CUMULATED YtD)





### Castello SGR Consolidated since July 17, 2023



#### Alternative Asset Manager

➤ Castello SGR, founded in 2007, is an independent AM company active in the promotion, institution and management of AIF

> ~ €4bn AuM (30/09/2023). Top 10 Italian Real Estate AM

Top 10 Italian RE AM ~€4bn AuM

#### Funds Managed Investors

> 73 active funds (including a Sicaf) and over 400 assets for different destination of use

> +150 investors, ideal local partner for international real estate investors

73 closed-end funds 400+ assets 150+ investors

#### **Expertise**

- Most active player in the hospitality landscape in Italy since 2008
- > Consolidated experience in development projects
- Extensive experience in managing distressed debt and equity positions
- > First AM to launch an Italian real estate direct lending fund

Wide range of experience

#### Externalgrowth oriented business

- ➤ €2.2bn AuM acquired from other AM companies over the past 8 years
- > Latest major acquisitions: Prisma SGR, Valore Reale SGR, Serenissima SGR and Sorgente SGR

~€2.2bn AuM acquired in the last 8 years

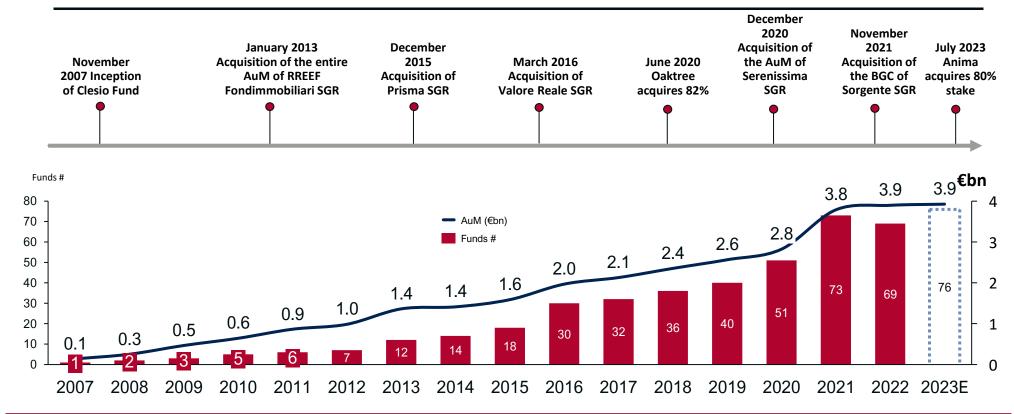


### Castello SGR – a steadily growing business



- Castello SGR holds a 4% RE AM market share in Italy, consistently ranking among the top 10 companies;
- In an industry where the top 10 companies control 82% of the market share, Castello SGR is well qualified to make strategic moves in the Italian market.

#### The history of Castello SGR from 2007 to 2023

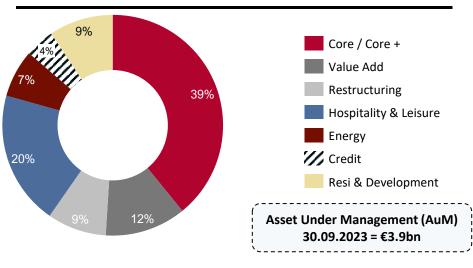




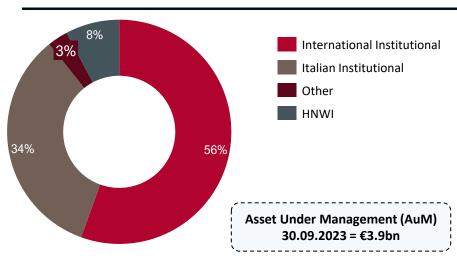
### Castello SGR – Portfolio breakdown



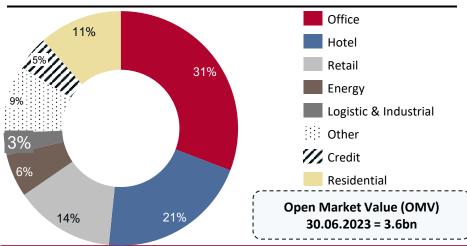




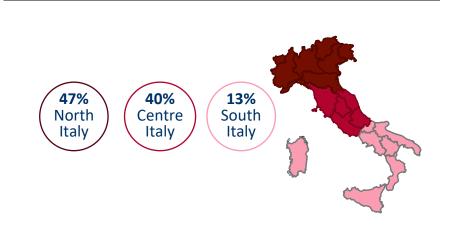
#### Breakdown by Investors – AuM (\*)



#### Breakdown by Asset Class – OMV (\*\*)



Breakdown by Geography - OMV (\*\*)





#### **Kairos Partners SGR**

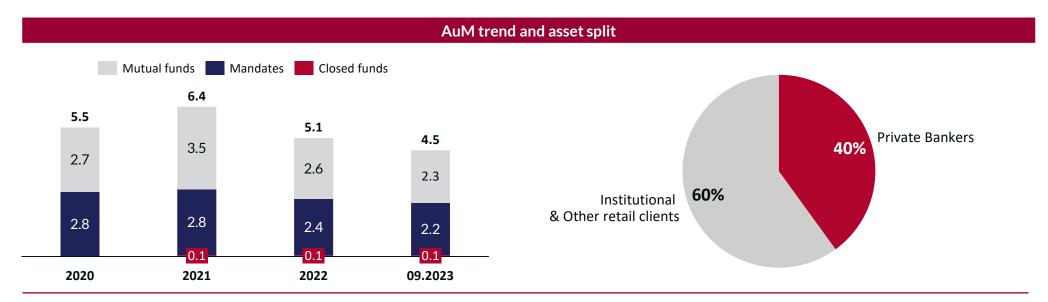
#### Signed Nov.16, 2023 Closing expected in Q2 2024



- Founded in 1999, one of Italy's most renowned AM brands
- Active in open-end investment companies, mutual funds, AIFs, and institutional mandates
- Strategies & client segments complementary to Anima
- 4.5 €bn AuM as at September 2023.
- Approximately 110 employees in Milan and Rome

#### **Private Bankers**

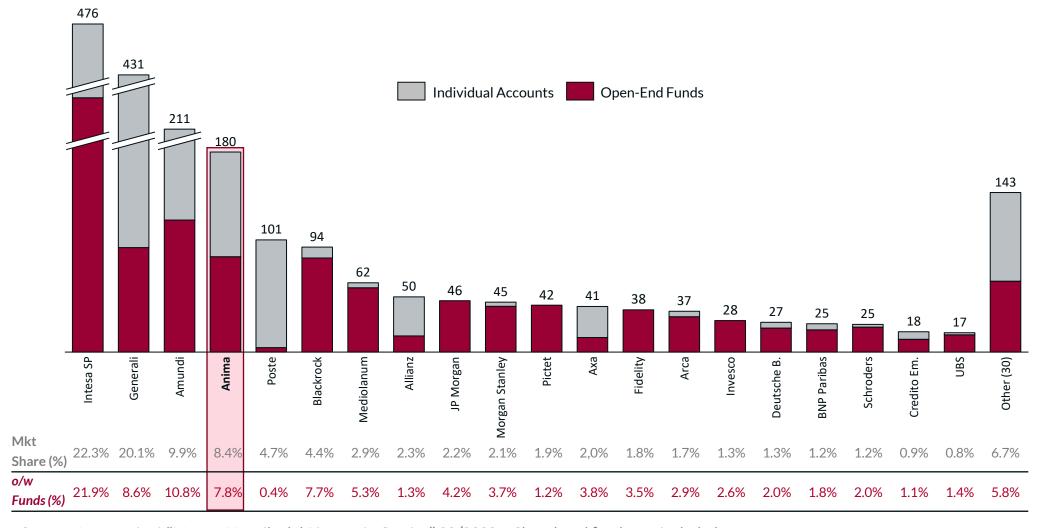
- Kairos employees ca. 20 private bankers managing altogether ~ € 2bn
- Largest share of PB portfolios invested in Kairos products
- Kairos' PBs to become the first direct sales network in the Anima group





## The largest independent AM in Italy

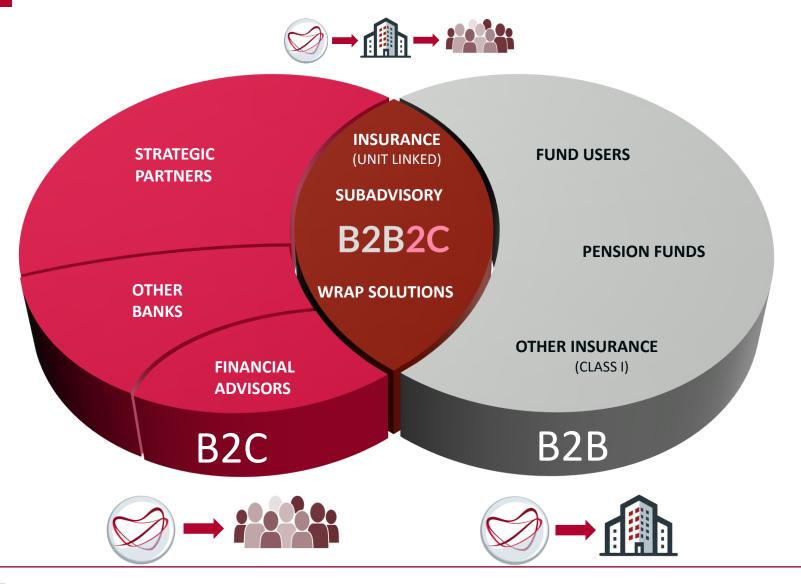
Top 20 AMs in Italy– AuM as of September 2023 (€bn)



Source: Assogestioni "Mappa Mensile del Risparmio Gestito" 09/2023 – Closed-end funds not included



## An increasingly diversified business





## Our value proposition in the retail segment



#### PRODUCT INNOVATION:

dedicated product engineering team with highly developed, country-specific knowledge



#### **INVESTMENT PERFORMANCE:**

long track record and outstanding performance within a well comprehensive product range



#### **SERVICES TO DISTRIBUTORS:**

ongoing investments in marketing, training and realtime assistance for the sales channels



### **Focus on ANIMA Partnerships**

		STRATE	GIC		OTHER	
		BANCO BPM	MONTE DE PASCHI N SIENA MWA DAL 172	<b>₩</b> CRÉDIT AGRICOLE	<b>Poste</b> italiane	
Expiration of the contract	2027	2037	2030	2027	2033	
Exclusive preferential access	$\checkmark$	$\checkmark$	$\checkmark$	×	×	Access to the network, training, joint steering committee, higher visibility in the branches, dedicated product development
No way-out until expiration	<b>√</b>	$\checkmark$	<b>√</b>	<b>√</b>	<b>√</b>	No change of control clauses on Partners§ No pre-set break-up fees
Minimum level to be respected	<b>√</b>	<b>√</b>	×	<b>√</b>	<b>√</b>	CredAG ITA: stability of the AuM as of Jan-22 until Dec-27 BAMI: Internal and External market shares* BPPB: Internal market share POSTE: Internal market share for mutual funds and Class I ins.
Exclusivity for some products	×	<b>√</b>	×	×	×	BAMI: exclusivity for retail discretionary accounts (2037) and exclusivity for the bank's insurance business (2038)

#### Key elements of preferential access

**Joint steering committees** responsible for distribution and marketing initiatives

**Tailor-made products** e.g. custom target date funds, right of first choice

#### Sales support

(on-site & branches): dedicated RMs (for partners), supported by market/product specialists

#### **Training**

in-house (e.g. Accademia Anima), remote (e.g. confcall, webinars)

#### Marketing

personalized access to Anima B2B portal, sales support materials (e.g. totems in branches)

- Internal Market Share: AuM of ANIMA products as a % of the partner's total AuM,
- External Market Share: % of asset management vs. direct deposits of the banking industry in Italy

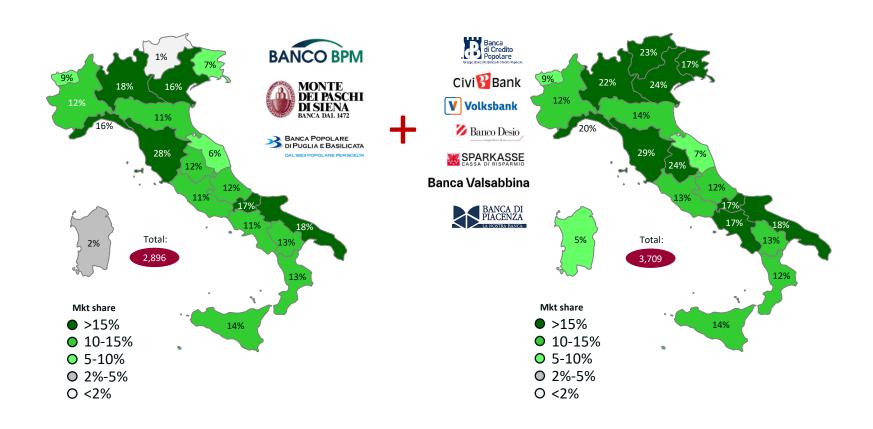
<sup>§</sup> Change of control clauses only on ANIMA, if the Holdco gets acquired or under control of selected banking or insurance players



### Coverage enhanced by commercial partnerships

**Strategic Partners' network** 

**Strategic and Commercial Partners' network** 



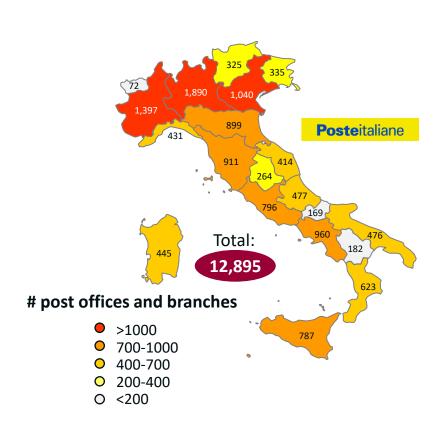
ANIMA partnerships' network currently leverage 18% of all bank branches, with significant presence in Italy's wealthiest areas

Source: https://www.tuttitalia.it/banche/as of July 2023



### Poste network and the open channel

#### Post offices and branches



Long-term commercial agreement (15 years) with Poste Italiane giving access to the largest distribution network in Italy (covering almost 100% of all Italian municipalities)

#### **Open Channel**



#### OTHER BANKS / FAs



Over 90 distribution agreements with other banks or Financial Agents' networks complete ANIMA's reach of retail customers

Source: Poste Italiane website <u>www.posteitaliane.it/it/diffusione-della-rete.html</u> as of January 2023



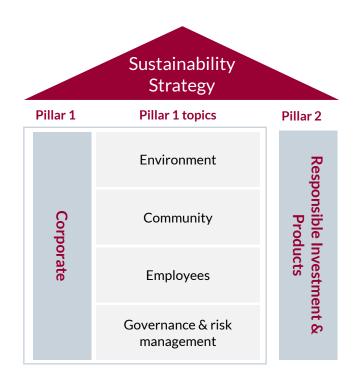
### Sustainability **Strategy**

In July 2022, the Board of Directors of Anima Holding approved the 2022-2026 Sustainability Plan of the ANIMA Group ("Plan"), which intends to define and represent the strategic guidelines in the Environmental, Social and Governance (ESG) areas and the objectives to pursue for their achievement, in line with the Group's business plan.

As shown alongside, the Plan identifies two Pillars (Corporate and Responsible Investments & Products), with the Corporate Pillar in turn divided into four macro areas of intervention on which to focus the Group's activities: Environment, Community, Employees, Governance & risk management.

Finally, the link was made between the objectives identified and the United Nations Sustainable Development Goals (SDGs), identifying nine on which to focus its activities, as shown below.

In order to monitor the degree of achievement of the objectives, we will annually publish an update on the sustainability actions implemented.

















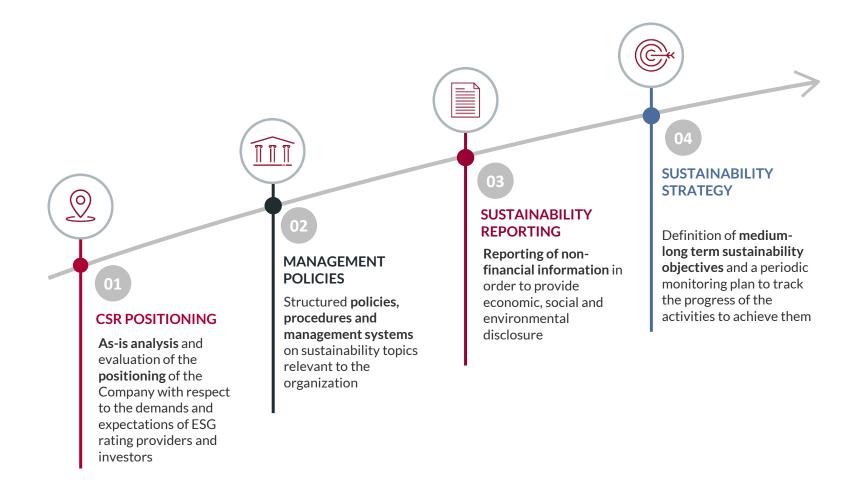








### Sustainability ANIMA Holding sustainability path





## Sustainability Policies and management systems

Sustainability



Sustainability Policy



ISO 14001 (Environment)

Governance Corporate

Whistleblowing Policy



Anti-corruption Policy



Principles of conduct in tax matters



Money laundering risk prevention policy



Policy on the Diversity of the Management and Oversight Bodies



**Engagement Policy with** Shareholders and Lenders



Privacy Procedure -**GDPR** 



Diversity and **Inclusion Policy** 



Health and Safety Procedure



Responsible Investments

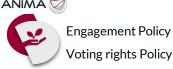












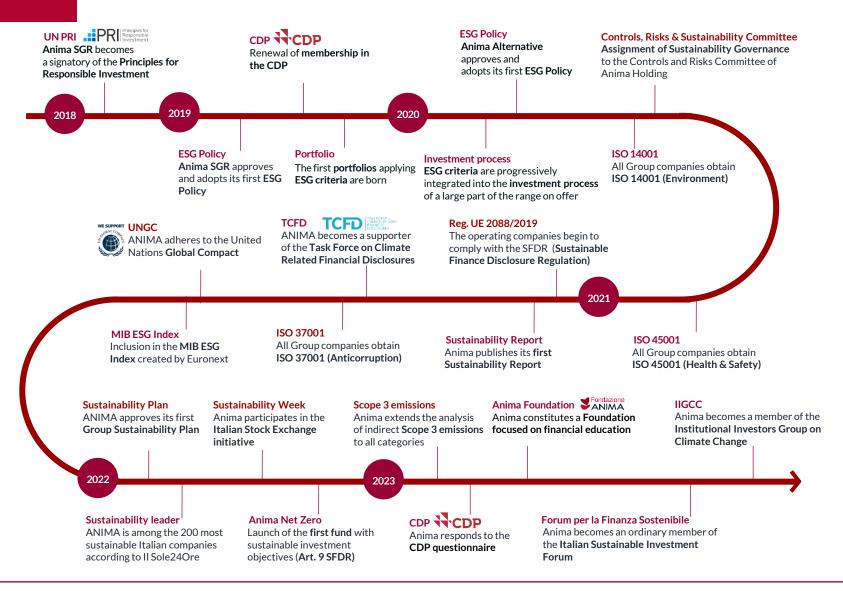


Policy on the Prohibition of Investment in Manufacturers of Anti-Personnel Mines and Cluster **Munitions and Submunitions** 

For more details on ANIMA's Policies, please refer to the "Anima Holding / Investor Relations - Sustainability - Policies and Procedures" section of our website (link).



### Sustainability Milestones





### Sustainability ANIMA Holding highlights



### **Environmental**

- 100% renewable certified electricity purchased for all the Group's offices
- Monitoring and calculation of all categories of Scope 3 emissions.
- Scope 1, Scope 2 (Market Based) and Scope 3 (business travel) emissions fully offset thanks to the purchase of 174 carbon credits
- For our printers (internal use), we only use 100% recycled paper
- Launch of an energy challenge to encourage good practices among Employees and raise awareness on energy saving issues



#### Social

- 57% of new hires under the age of 30
- Sustainability (ESG) non-relative to market **performance** objectives in the medium-long term stock incentive plan
- "Women's leadership and qualities" course held for female managers
- Support to local communities through various initiatives and charitable activities
- Constitution of ANIMA Foundation, focused on financial education



#### Governance

- Publishing of the third Group Sustainability Report in compliance with the GRI Sustainability Reporting Standards ("GRI Standards")
- Adoption of new Group Policies and **Procedures on Sustainability:** 
  - ✓ Engagement Policy with Shareholders and Lenders
  - ✓ Principles of conduct in tax matters
  - ✓ Policy on the Prohibition of Investment in Manufacturers of Anti-Personnel Mines and Cluster **Munitions and Submunitions**
- Approval of ANIMA Group's first Sustainability Plan in 2022, updated in 2023
- Responsible supply chain management: 74% spending on local suppliers

Note: All numerical data refer to year 2022

For more details on the sustainability activities carried out by ANIMA, please refer to our latest Group Sustainability Report, published on the institutional website in the "Anima Holding / Investor Relations - Sustainability - Sustainability and ESG reporting" section (link).



### Sustainability ESG product offering

- In 2018 Anima SGR became a signatory of the United Nations Responsible Investment Principles (PRI), initiative that is aimed at disseminating and integrating ESG criteria into investment practices
- A dedicated ESG Committee monitors the ESG profile of the funds. The communication to the final customer also covers these aspects, starting from the dedicated website esg.animasgr.it
- The investment process of most of the funds managed by Anima SGR takes into consideration ESG criteria
- Anima SGR is rated "A" by PRI since 2020
- Art.8 strategies reached €31.3b AuM in May, corresponding to ca.30% of Anima AuM (excluding Class I mandates). In particular, important commercial results coming from the "ESaloGo" and "Comunitam" ESG products.
- First Art.9 fund ("Net Zero") launched in 2022

#### **ESG** policy by product range

		Art.6 funds Art.8 funds	Art.8 ESaloGo	Art.8 Comunitam	Art.9 fund Net Zero
	Commitment to Principles for Responsible Investing	9 9		9	
	Monitoring Sustainability risks	0 0	0	8	0
	Measurement of Principal Adverse Indicators	9 9	9		0
	Exclusion of Countries sanctioned for human rights violations	9 9	9	9	9
	Exclusion of weapons banned by UN Treaties	9 9	9	9	
	Exclusion of nuclear weapons sector		0	3	0
	Exclusion of gambling sector		0	0	0
	Exclusion of tobacco sector		0	0	0
M	Exclusion of thermal coal sector (>30% of turnover)		9	9	9
	Minimum level of Combined ESG Rating				
	Minimum share of sustainable investments		0	0	0
	Exclusion of defense and aerospace sectors		0	0	0
	Minimum E, S e G rating for individual securities		0	0	0
	Other criteria consistent with the CEI's sustainable investment policy			0	
Á	Invest in companies with Paris-aligned emission reduction plans				0



### Sustainability **ESG** reporting

#### Reporting scope: <u>ANIMA Group</u>

#### **Sustainability Report**



ANIMA 🥩

- Voluntary reporting (inspired by Legislative Decree 254/2016 and Non- Financial Reporting Directive (NFRD) 2014/95/EU) of the Group's ESG activities & impacts
- Prepared in accordance with the Sustainability Reporting Standards
- Involvement of maior Stakeholders in identifying the ESG topics most relevant to them ("material")
- Subjected to a <u>limited assurance</u> engagement by the auditing firm Deloitte & Touche S.p.A.

#### Reporting scope: Anima SGR's approach to responsible investment

#### **ESG** Report



Describes Anima SGR's approach to responsible investment, with reference to the initiatives, policies and strategies adopted in this area, as well as disclosures requested by European law (e.g., SFDR)

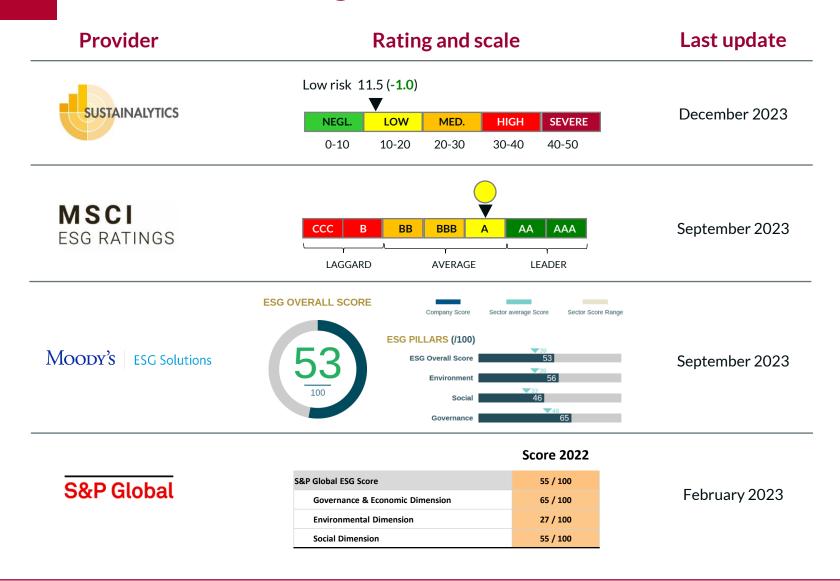
#### **Engagement Report**

> Describes Anima SGR's engagement activities, carried out according to the Engagement Policy, and exercise of the voting rights pertaining to shares held in the managed UCITS

All the editions of the Sustainability and ESG Report are available in the «Anima Holding / Investor Relations - Sustainability - Sustainability and ESG reporting» section of our website (link).

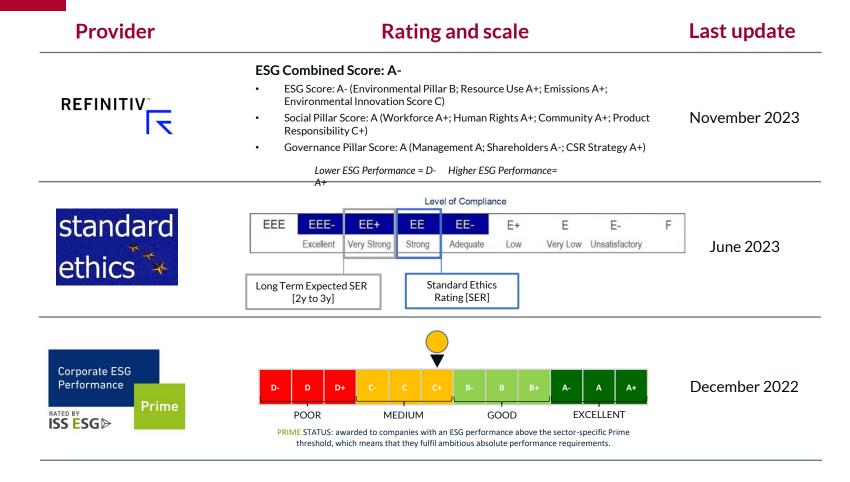


### Sustainability Overview of ratings (1/2)





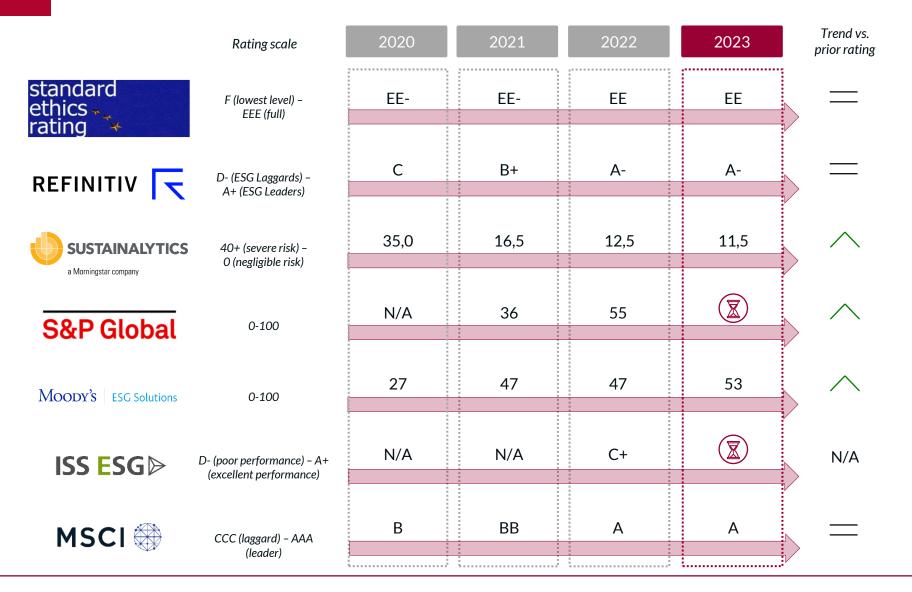
### Sustainability Overview of ratings (2/2)



...and looking at sustainability, as of December 2023 ANIMA HOLDING is a constituent of the MIB ESG index a ranking in line with the UN Global Compact principles of the top 40 Italian listed companies based on ESG criteria, out of the 60 most liquid (free-float market cap weighted).

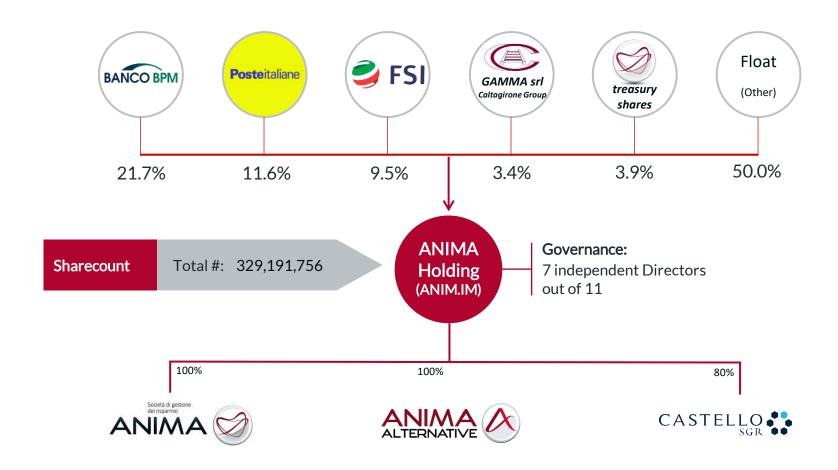


## Sustainability ESG ratings trend





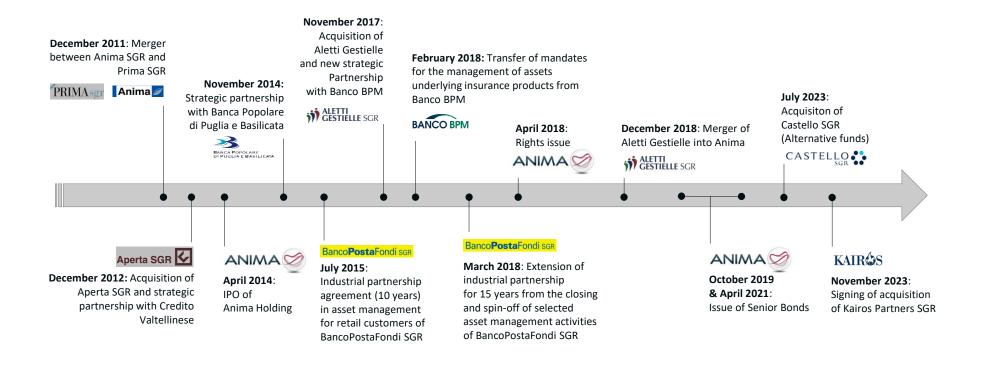
### Shareholders' structure



as of 31st October 2023



### **Growth timeline**

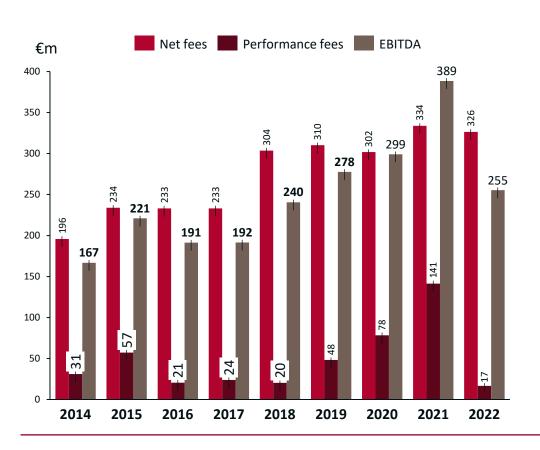


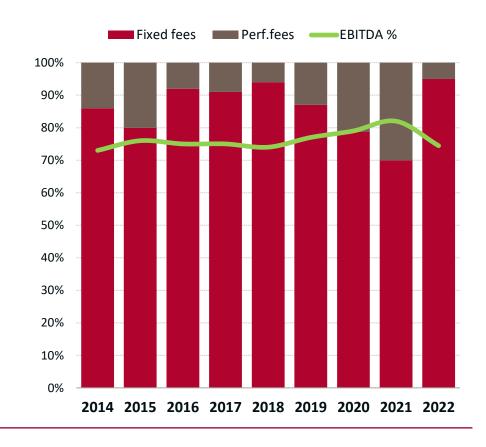
		2011	2014	2017	2020	2023
Kov data	AuM (€bn)	€35bn	€57bn	€94bn	€194bn	€191bn
Key data	Revenues (€m)	€146m	€227m	€257m	€380m	
	Net income (€m)	€8m	€85m	€111m	€155m	



## Solid cash generation and consistent delivery

Effective operating leverage kept EBITDA margin constantly well above 70%

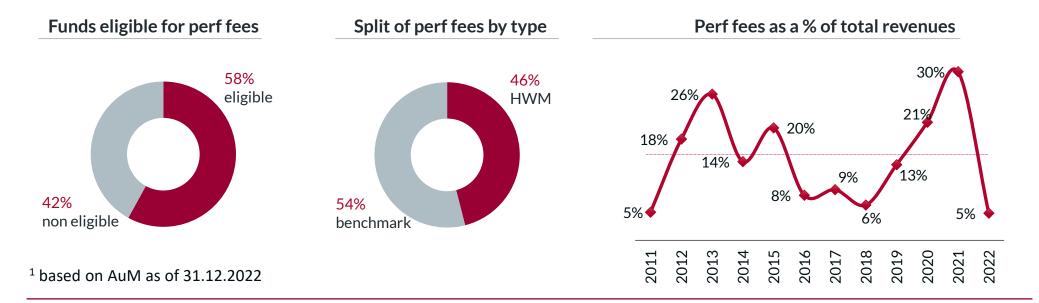






### Performance fees

- AuM eligible for performance fees approximately 58% of total AuM<sup>1</sup> in mutual funds
- Two main calculation methodologies:
  - HWM (no calendar year reset), monthly cash-in
  - Yearly comparison against the relevant benchmark (total return in case of equity index), year-end cash-in





### **Amortisation of intangibles**

- The acquisition of **Aletti Gestielle** SGR generated an intangible of €380.3m and starting from 2018 a €25.4m depreciation (15y amortization)
- The acquisition of the **BAMI insurance mandates** in June 2018 for a total consideration of €138.6m should also be entirely amortised evenly over 20 years since July 2018
- An additional intangible due to Poste deal for an amount of €105.7m should also be amortised evenly over 15 years since November 2018
- Additionally, minor PPA amortization also expected to result from Castello SGR

data in €m	2018	2019	2020	2021	2022	2023E	2024E	2025E
ANIMA PPA	(14.7)	(11.6)	(10.7)	(1.8)	(1.8)	(0.5)	(0.5)	(0.5)
Aletti PPA	(25.4)	(25.4)	(25.4)	(25.4)	(25.4)	(25.4)	(25.4)	(25.4)
BAMI insurance	(3.5)	(6.9)	(6.9)	(6.9)	(6.9)	(6.9)	(6.9)	(6.9)
Poste PPA	(1.2)	(7.1)	(7.1)	(7.1)	(7.1)	(7.1)	(7.1)	(7.1)
TOTAL	(44.8)	(51.0)	(50.1)	(41.2)	(41.2)	(39.9)	(39.9)	(39.9)



### LTIPs expense accounting

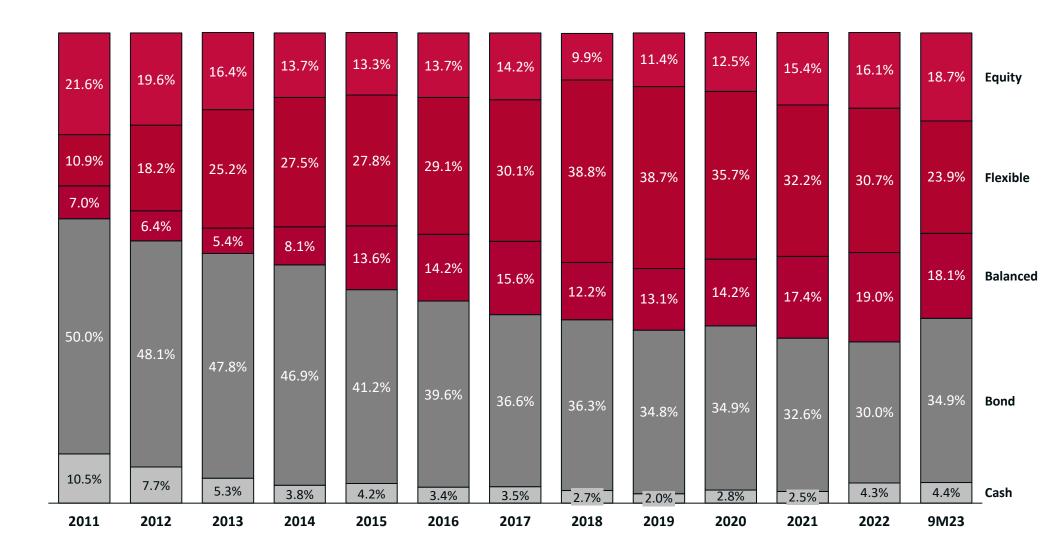
- 2021-2023 LTIP foresees three 3ys rolling vesting periods, granting 1/3 of the options each year starting from April 2024. Maximum amount of shares granted is 10,506,120 (or 2.85% of the current issued share capital). Current expense is based on its 85% granting to beneficiaries
- LTIP cost is determined according IFRS 2 at the time of options assignment and expensed evenly for the entire duration of the plan from the Grant Date until the Vesting Date for each of the three periods, in line with the expected KPI achievements (100% for the 2021-23)

#### LTIP cost in €m

	2023E	2024E	2025E	2026E	Total
2018-20 LTIP expense	(0.4)	-	-	-	(7.6)
2021-23 LTIP expense	(8.0)	(5.6)	(2.6)	(0.6)	(29.3)
TOTAL	(8.4)	(5.6)	(2.6)	(0.6)	(36.9)



### Mutual funds breakdown by category





### Appendix

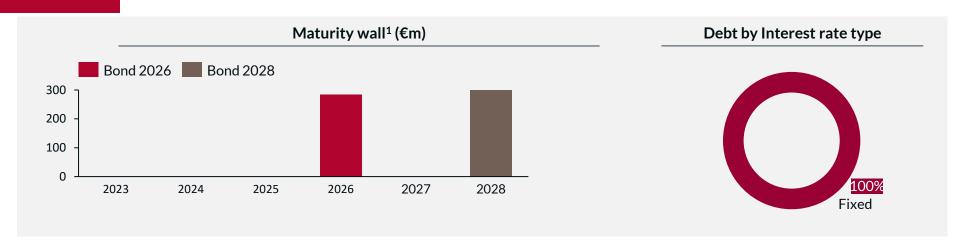
## P&L adjustments to net income

€m	2014	2015	2016	2017	2018	2019	2020	2021	2022	9M23
Net Income	84.9	126.9	101.2	111.3	122.1	145.8	155.4	238.6	120.8	96,4
Amortization of Intangibles	18.3	16.4	15.7	15.7	44.8	51.1	50.2	41.2	41.2	29.9
Amort. of Cap. Costs on Financing	8.6	0.6	0.6	1.6	1.2	5.6	1.0	1.5	0.8	0.6
Other financial expense	-	-	1.6	1.1	-	2.5	-	-	-	-
Other Income & Expenses	0.0	0.2	(0.7)	(0.8)	(0.8)	(0.0)	0.1	0.8	-	-
Changes in Funds and Provisions	0.2	1.0	1.1	0.3	(0.0)	0.0	1.2	(0.5)	(0.0)	(4.0)
P&L from Investments/Divestments	2.1	-	-	(4.1)	2.3	-	(1.4)	-	(1.6)	-
Non Recurring Costs	3.7	2.8	1.6	9.6	7.9	2.3	5.9	3.8	3.3	3.1
LTIP accounting	4.7	12.2	10.4	3.8	3.3	2.7	1.9	11.8	7.8	6.5
One-off Income Tax	-	-	-	-	-	(6.0)	-	(24.3)	-	(0.9)
2004-2014 tax settlement	-	-	5.7	-	-	-	-	-	-	-
Fiscal Effects of Adj.	(11.9)	(9.5)	(9.4)	(6.3)	(16.7)	(18.9)	(17.1)	(17.3)	(14.3)	(9.9)
Other	-	-	-	1.8	(0.8)	-	-	2.2	(2.2)	-
Net Income Adjusted	110.5	150.5	127.7	133.8	163.2	185.1	197.1	258.0	155.7	121.7

- 1 Removed as non-cash, related to acquisition/integration transactions
- 2 Removed as non-cash/ non-recurring item
- 3 Tax relief on intangibles
- 4 Mainly due to PPA effect



### No impact on debt structure from rates hike

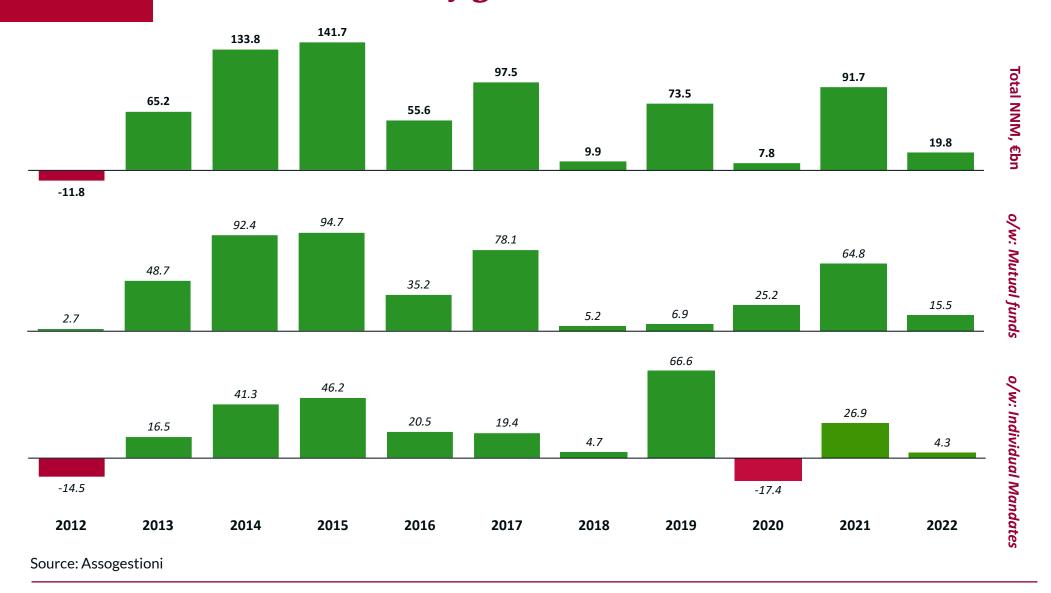


1.75% 23Oct2026			
ISSUER Anima Holding spa RATE Fixed	ISIN CODE  XS2069040389  CURRENCY  EUR	TYPE Notes AMOUNT ISSUED 300,000,000	RANK Senior Unsecured AMOUNT OUTSTANDING 283,978,000
ISSUE DATE 230ct2019 FITCH RATINGS BBB-	MATURITY DATE  23Oct2026  ECB ELIGIBLE  Yes	ISSUE PRICE (%) 99.459 EXCHANGE Irish Stock Exchange	COUPON <b>Yearly</b>
1.50% 22Apr2028		J	
ISSUER Anima Holding spa RATE	ISIN CODE  XS2331921390  CURRENCY	TYPE Notes AMOUNT ISSUED	RANK Senior Unsecured AMOUNT OUTSTANDING
Fixed ISSUE DATE	EUR MATURITY DATE	<b>300,000,000</b> ISSUE PRICE (%)	<b>300,000,000</b> COUPON
22Apr2021 FITCH RATINGS	22Apr2028 ECB ELIGIBLE	99.408 EXCHANGE	Yearly
BBB-	Yes	Irish Stock Exchange	



### Appendix

## Italian AM industry growth trend





### **Key management**



Maria Patrizia Grieco (2023)

Chairman

Formerly Chairman of Banca Monte dei Paschi di Siena (2020-2023) and ENEL (2014-2020)



Alessandro Melzi d'Eril (2011)

**CEO** 

Formerly investment director with Clessidra (2004-2011)



Pierluigi Giverso (2009)

Joint GM

Formerly manager with McKinsey (2003-2009)



Filippo Di Naro (2017)

CEO with Duemme Sgr (2009-2017), CIO at Sator Capital (2007-2009) and CIO at UBI Pramerica (2001-2007)



**Davide Sosio (2003)** 

CFO and HR Director
Formerly auditor with PWC (2000-2003) and
GM Anima AM Ltd (2003-18)



Francesco Betti (2000)

Chief Operations Officer

Formerly General Manager Aletti Gestielle



**Giampiero Schiavo (2007)** 

CEO - Castello SGR & Anima Alternative SGR





Investor Relations
Luca Mirabelli
Tel. +39.02.63536.226
Luca.mirabelli@animaholding.it

Anima Holding spa
Corso Garibaldi, 99
I – 20121 Milano www.animaholding.it

Digital link: see and download our presentation



ANIMA and its suppliers print this presentation, when needed, on FSC 100% certified paper only



#### Disclaimer and safe harbor statements

These slides have been prepared by Anima Holding S.p.A. ("Anima", the "Company" and together with its subsidiaries the "Group"), solely for a presentation to investors. These slides are being shown for information purposes and neither this document nor any copy thereof may be reproduced, further distributed to any other person or published, in whole or in part, for any purpose. The information contained in this document ("Information") has been provided by the Company or obtained from publicly available sources and has not been independently verified. None of the Company or any of their respective affiliates, directors, officers, advisers, agents or employees, nor any other person make any representation or warranty, express or implied, as to, and no reliance should be placed on, the fairness, accuracy, materiality, completeness or correctness of the Information or any opinions contained herein. This presentation may contain financial information and/or operating data and/or market information regarding the business, assets and liabilities of the Company and its consolidated subsidiaries and the results of operations and markets in which the Company and its consolidated subsidiaries are active. Such financial information may not have been audited, reviewed or verified by any independent accounting firm and/or such operating or market information may be based on management estimates or on reports prepared by third parties which the Company has not independently verified. It is not the intention of the Company to provide, and you may not rely on these materials as providing, a complete or comprehensive analysis of the Company's financial or trading position or prospects. This presentation speaks as of its date and will not be updated. The Information included in this presentation may be subject to updating, completion, revision and amendment and such Information may change materially without notice. No person is under any obligation to update or keep current the Information contained in this presentation and any

This document includes forward-looking statements which include statements regarding ANIMA's business strategy, financial condition, results of operations and market data, as well as other statements that are not historical facts. By their nature, forward-looking statements are subject to numerous factors, risks and uncertainties that could cause actual outcomes and results to be materially different from those projected. Readers are cautioned not to place undue reliance on these forward-looking statements. Except for any ongoing obligation to disclose material information as required by the relevant regulations, ANIMA does not have any intention or obligation to publicly update or revise any forward-looking statements after ANIMA distributes this document, whether to reflect any future events or circumstances or otherwise.

Any projections, estimates, forecasts, targets, prospects, returns and/or opinions contained in this presentation involve elements of subjective judgment and analysis and are based upon the best judgment of the Company as of the date of this presentation. No representation or warranty is given as to the achievement or reasonableness of, and no reliance should be placed on, any valuations, forecasts, estimates, opinions and projections contained in this presentation. In all cases, recipients should conduct their own investigation and analysis on the Company and the Information contained in this presentation.

Forward-looking statements concern future circumstances and results and other statements that are not historical facts, sometimes identified by the words "believes", "expects", "predicts", "intends", "projects", "projects", "foresees", "anticipates", "targets", and similar expressions.

A multitude of factors can cause actual events to differ significantly from any anticipated development. Forward-looking statements contained in this presentation regarding past trends or activities should not be taken as a representation that such trends or activities will continue in the future. No one undertakes any obligation to update or revise any forward-looking statements, whether as a result of new information, future events or otherwise. You should not place undue reliance on forward-looking statements, which speak only as of the date of this presentation and are subject to change without notice.

This document does not contain or constitute an offer of, or the solicitation of an offer to buy, securities, nor will there be any sale of securities referred to in this announcement, in any jurisdiction, including the United States, Australia, Canada or Japan in which such offer, solicitation or sale is not permitted or would require the approval of local authorities. The securities referred to herein may not be offered or sold in the United States unless registered under the U.S. Securities Act of 1933, as amended (the "Securities Act") or offered in a transaction exempt from, or not subject to, the registration requirements of the Securities Act. The securities have not been and will not be registered under the Act or under the applicable securities laws of Australia, Canada or Japan. Neither this document nor any part of it nor the fact of its distribution may form the basis of, or be relied on in connection with, any contract or investment decision in relation thereto.